

# **SW01H & IPSW01H Visits Changes**

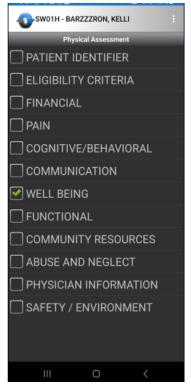
- Who? Social Workers
- ➤ What? New organization of the items in the physical assessment section of the SW01H and IPSW01H visits
- ➤ Where? SW01H and IPSW01H visits
- ➤ When? Go live will be May 1st, 2024
  - o Please perform a Selective Refresh!
- ➤ How? The physical assessment items in the assessment section have been rearranged.
  - o PATIENT IDENTIFIER
  - COMMUNICATION
  - WELL BEING
  - COGNITIVE / BEHAVIORAL
  - o FUNCTIONAL
  - o PAIN
  - ELIGIBILITY CRITERIA
  - FINANCIAL
  - COMMUNITY RESOURCES
  - o ABUSE & NEGLECT (SW01H only)
  - PHYSICIAN INFORMATION
  - SAFETY / ENVIRONMENT
- ➤ Why? To streamline the physical assessment sections of both the SW01H & IPSW01H to align with the Social Worker Visit Standard Work

Page 1 of 3 4/2024

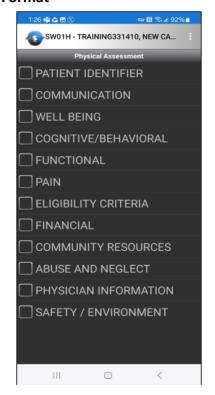


### **SW01H**

### **Old Format**



#### **New Format**

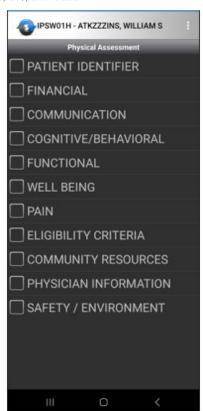


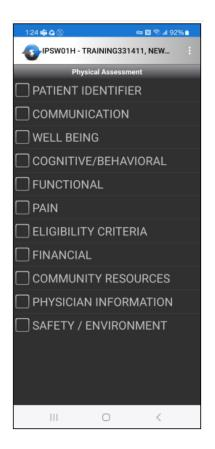
## IPSW01H

Old Format New Format

Page 2 of 3 4/2024







Page 3 of 3 4/2024